The fastest Time Projection Chamber of the world

or

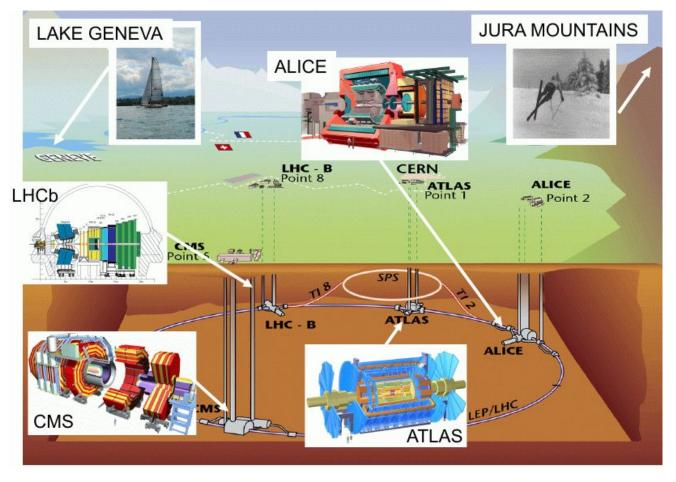
the upgrade of the ALICE TPC

Dariusz Miskowiec, GSI Darmstadt for the ALICE Collaboration

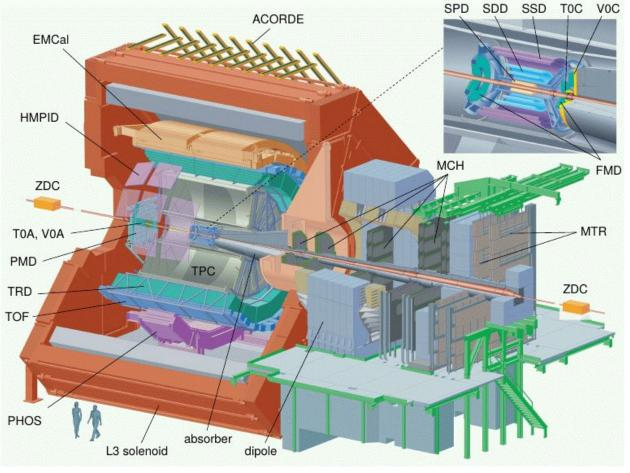




Large Hadron Collider at CERN

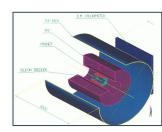


A Large Ion Collider Experiment at CERN



ALICE timeline

~1990 inception



1995-2008 construction

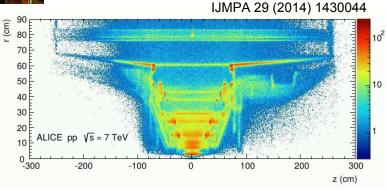


2009-2013 LHC Run 1: Pb-Pb, p-Pb,

pp at 50% energy

2015-2018 LHC Run 2: Pb-Pb, Xe-Xe,

p-Pb, pp at 93% energy



2021-2023 LHC Run 3 (increased luminosity and 100% energy)

plan for Run 3

 improve statistics of minimum-bias Pb-Pb collisions by a factor of 100 by speeding up the Time Projection Chamber

triggered operation with maximum Pb-Pb readout rate of 500 Hz

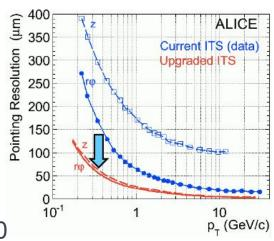


continuous readout of minimum-bias Pb-Pb interactions at 50 kHz

 improve tracking resolution at low p_T by a factor of 3 by reducing the radius and amount of material in the Inner Tracker System

With higher statistics and better resolution, study


- open charm and beauty at low p_T , J/ ψ down to p_T =0
- photons, thermal dileptons, vector mesons
- light nuclei and exotica



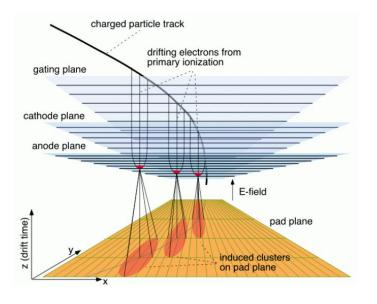
this talk is about

speeding up the ALICE TPC on the detector side (involvement of the ALICE group at GSI Darmstadt)

ALICE Time Projection Chamber in 2006



Time Projection Chamber



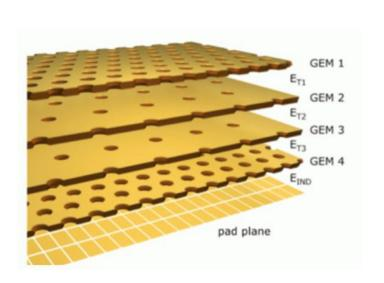
gating grid closes 100 µs after the trigger and stays closed for 180 µs to keep ions off the drift volume → maximum event-taking rate of 3.5 kHz

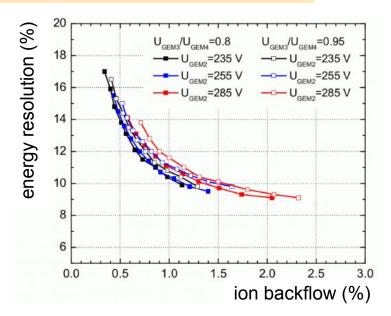
LHC Run 3 will offer 50 kHz of Pb-Pb

solution for the rate limitation


- remove gating grid
- use several amplification stages, keep total gain low, reduce ion backflow (IBF) by the choice of electric fields

implementation: 4 Gas Electron Multiplier (GEM) foils





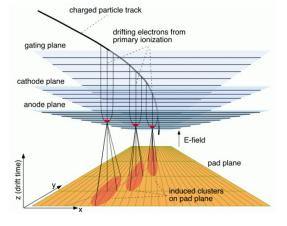
Gas Electron Multiplier foils

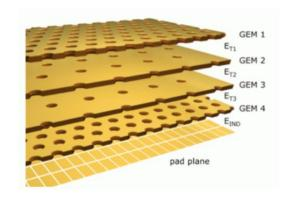


thin (50 µm) insulating foil with many small (diameter 70 µm) holes 5 µm copper coating on both sides voltage (~300 V) across (between top and bottom copper layers)

- → high electric field inside holes
- → electrons ionize gas atoms while passing through holes
- → signal amplification


comparison between wire chambers and GEM chambers



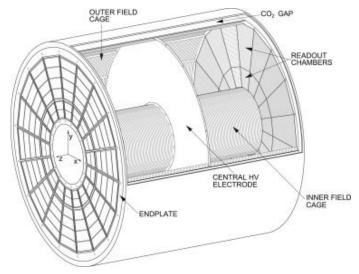


	wire chamber		GEM chamber
	grid open	grid closed	
gain	8000	0	2000
ion backflow	0.13	<0.0001	<0.01

upgrade of the TPC



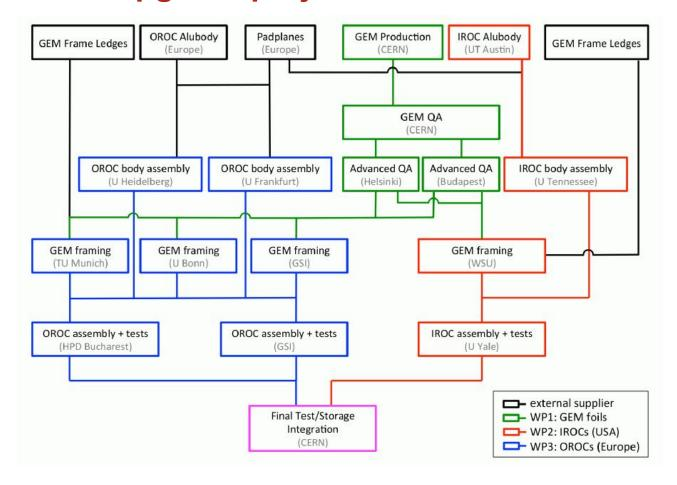
Outer Readout Chamber (OROC)




36 IROCs and 36 OROCs to be replaced by new GEM chambers GSI assembling 20 OROCs

Chamber (IROC)

ALICE TPC upgrade project structure



ALICE TPC upgrade - a very logistic-intensive project

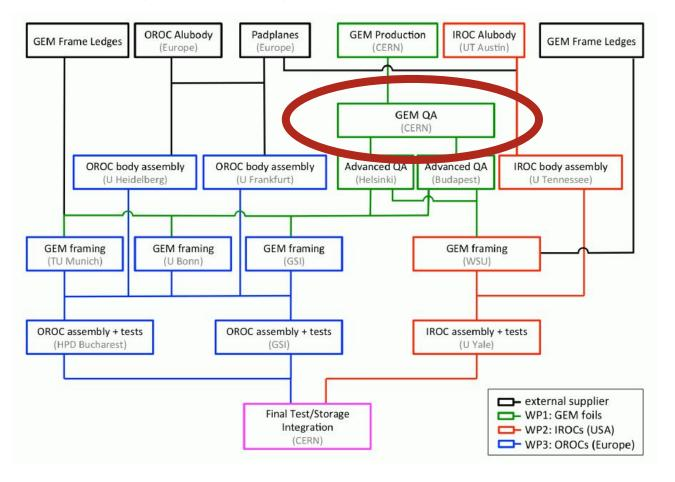









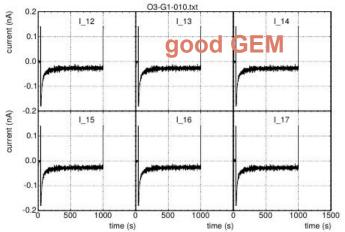
ALICE TPC upgrade project structure

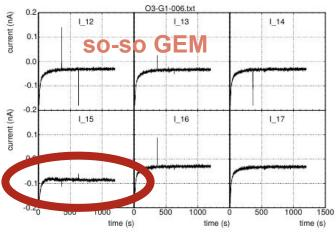


basic GEM test: leakage current at 500 V



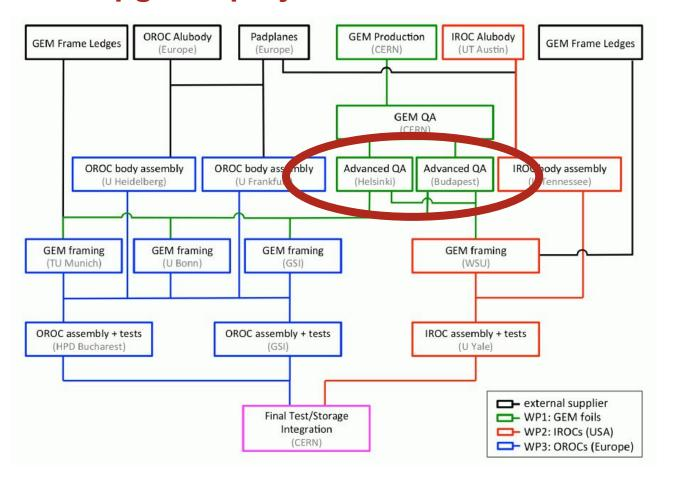




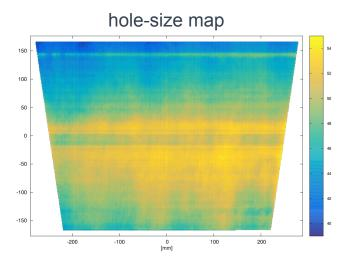



The fastest TPC of the world, D. Miskowiec, Bormio Jan-2019

ALICE TPC upgrade project structure

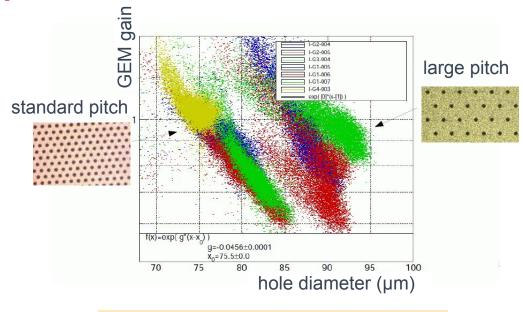


advanced GEM tests: optical scan





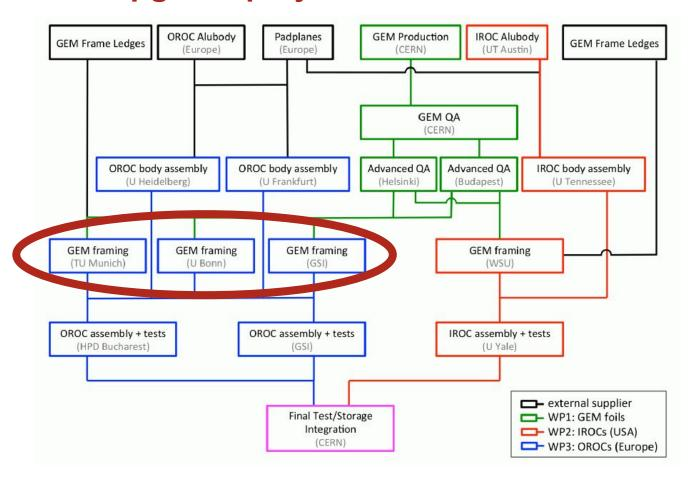
etching defects




clear anticorrelation between hole size and single-GEM gain

...gets lost once several GEMs are stacked together

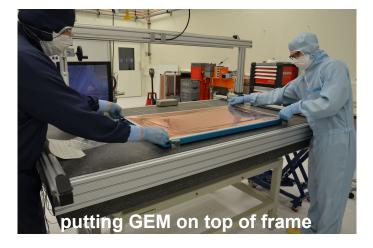
ALICE TPC upgrade project structure




GEM framing

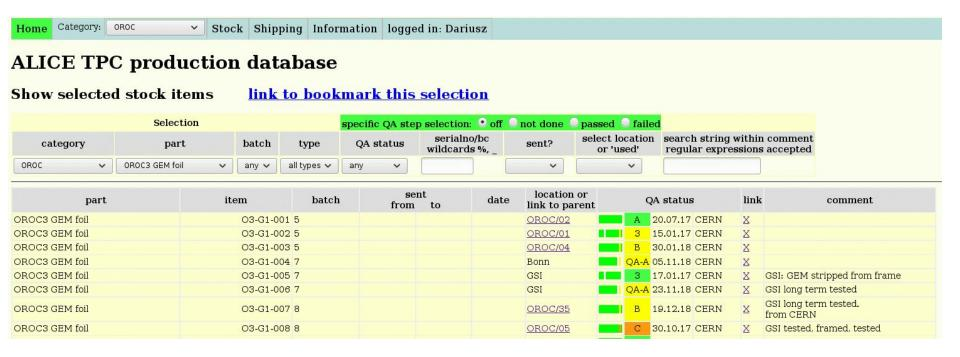




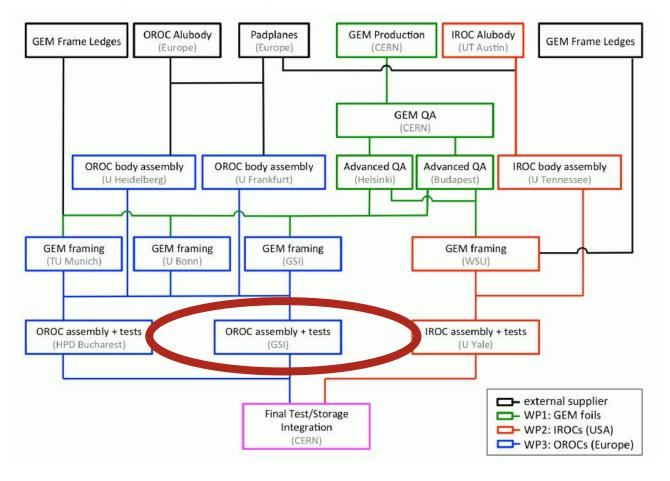




GEM database documenting 922 foils




ALICE TPC upgrade project structure



OROC assembly


















OROC tests at GSI



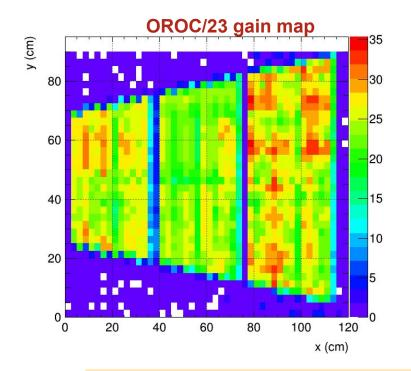
moving x-ray gun 10 kV moving ⁵⁵Fe source 6 keV monitoring currents of padplane and cathode

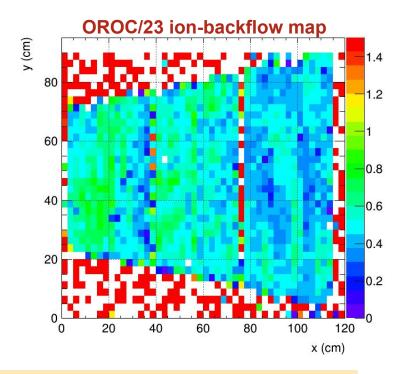


two x-ray guns 60 kV, full illumination monitoring currents of padplane and cathode

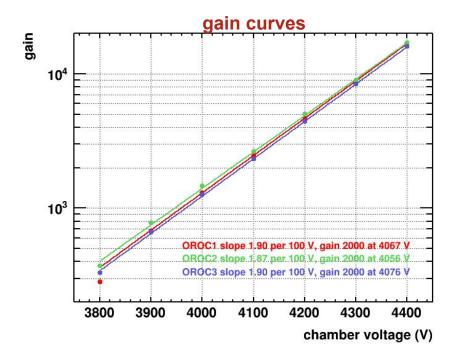
The fastest TPC of the world, D. Miskowiec, Bormio Jan-2019

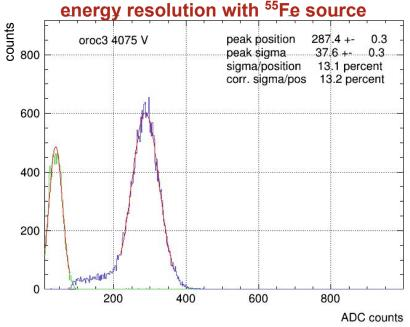
OROC tests



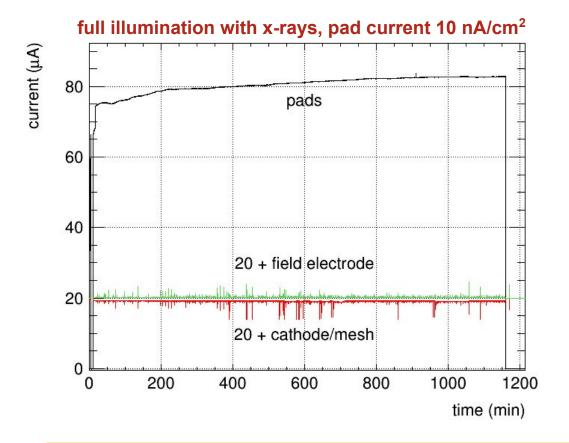


- gain uniformity 11% (standard deviation), requirement <20%
- average ion backflow 0.5%, requirement <1%



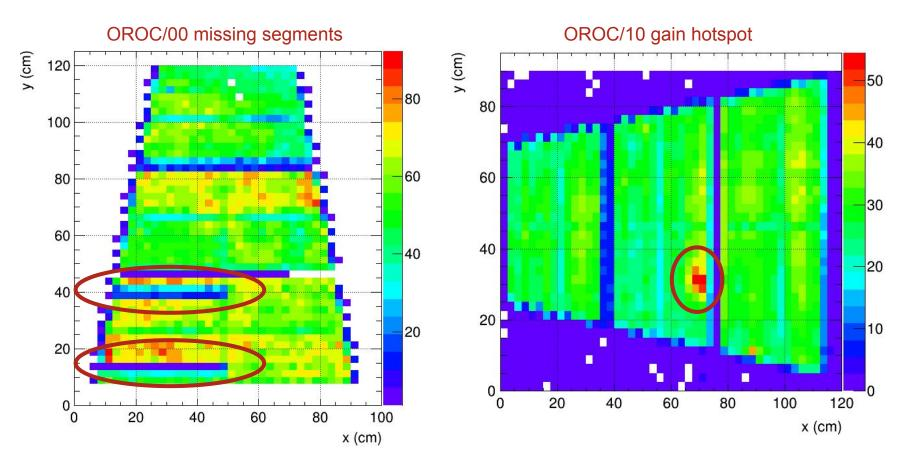


- gain exponential within 300-15000, nominal gain 2000
- energy resolution 12-14%, requirement <12%

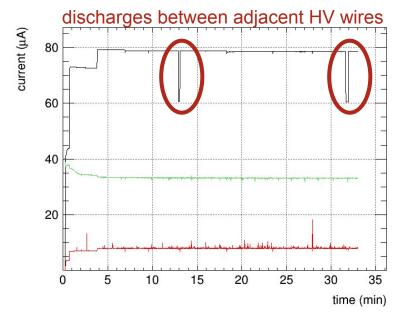



long x-ray irradiation at high intensity, chamber stable

encountered problems

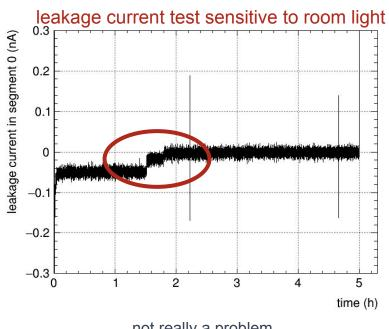


encountered problems





2.1 kV between GEM3 top poor fix of the GEM1 top wire



not really a problem

TPC upgrade project motto: as late early as possible

2015 planning

2016 planning and preparing

2017 3 OROCs assembled

2018 17 OROCs assembled



next steps in 2019

- uncable and extract TPC (Jan-Feb)
- bring it to the surface (March)
- bring it to a cleanroom (April)
- replace chambers one by one (Apr-Jun)






The fastest TPC of the world, D. Miskowiec, Bormio Jan-2019











































backup

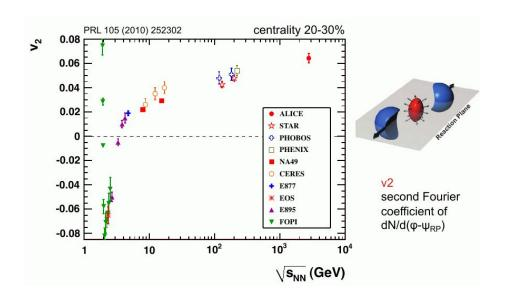
TPC upgrade project motto: as late early as possible

- 2015 planning
- 2016 planning and preparing
- 2017 3 OROCs assembled
- 2018 17 OROCs assembled

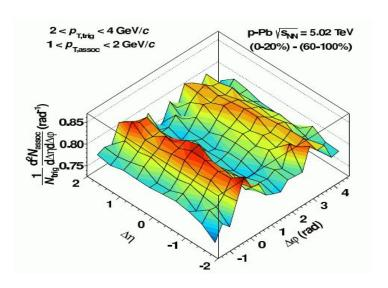




ALICE highlights from Run 1 and 2 (personal selection)

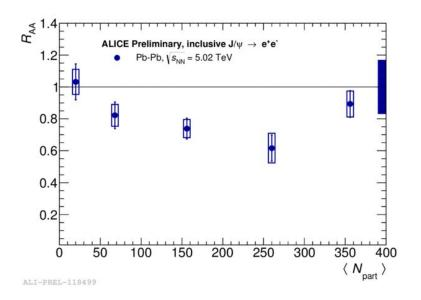


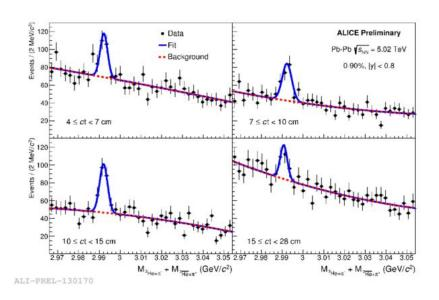
PLB 719 (2013) 29



flow continues at high energy QGP is NOT a gas of free quarks

collectivity in violent pp and pA collisions (modification of p_T spectra, elliptic flow, p_T dep. of HBT radii) \rightarrow QGP in small systems?



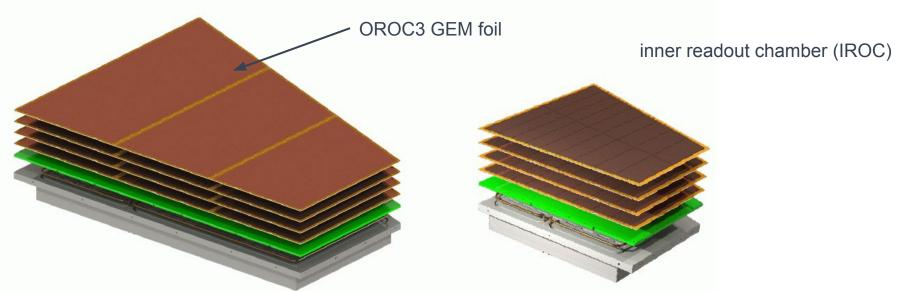


J/ψ enhancement in central Pb-Pb collisions: c + anti-c coalescence

light nuclei and exotica production (eg. hypertriton ${}^{3}_{\Lambda}$ H)

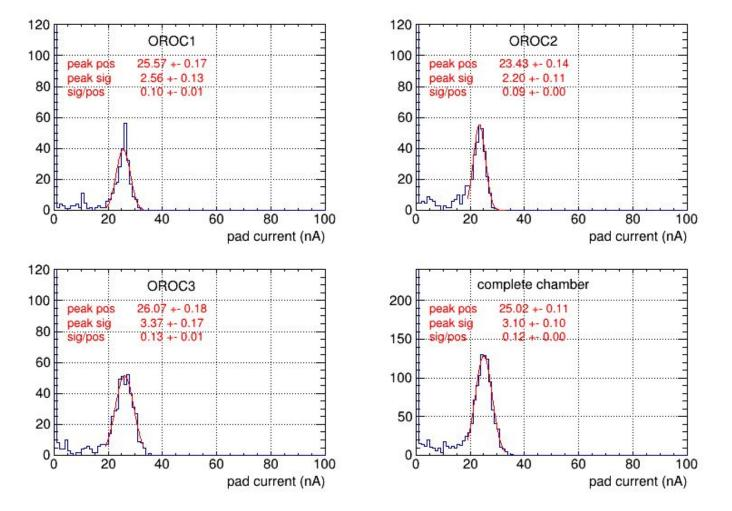
ALICE Time Projection Chamber upgrade 2019

outer readout chamber (OROC)

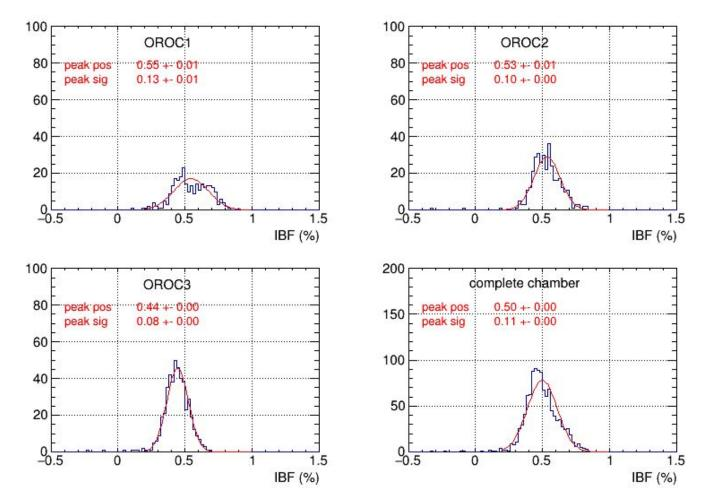


GSI contribution:

- frame 160 OROC3 GEM foils (= 100% of all)
- assemble and commission 20 OROCs (= 50% of all)



The fastest TPC of the world, D. Miskowiec, Bormio Jan-2019



The fastest TPC of the world, D. Miskowiec, Bormio Jan-2019

personal summary: how well did things work?

what	expectation	reality
bringing life into things ("Frankenstein effect")	put things together, apply HV, wake them up to live	yes!
flushing volumes with gas	rest gas = exp(-t/tau)	so-so
building tight volumes	you can debug by sniffing	sniffing worked only for big holes
keeping things clean	if you keep things clean, nothing can happen	if you keep things clean, you reduce the probability that something happens
electric discharges in equipment	just keep distance and isolation, then OK	calculate and test carefully, then OK
electric discharges in gas	absent	statistical

bringing life into things ("Frankenstein effect")

But life functions very differently from the standard condensed-matter fare of metals or superconductors, which are "dead" things whose behaviors are predetermined. Living creatures can respond in seemingly disparate ways to the same stimulus "Biological systems have this feedback loop that makes them very difficult to analyze using standard differential equations," Goldenfeld says, adding that he doesn't yet know how to address that problem.

APS Physics, "Life is Physics", January 11, 2019

following this definitions, gaseous chambers are living beings



under HV, they always wake up



Collectivity in pp has been predicted!

Quar Matter 2008, Jaipur, panel discussion with Blaizot, Kharzeev, Mueller,

Schukraft

Jurgen Schukraft:

- Multiplicity distribution at LHC
- quite respectable particle densities
 - \circ $dN_{cb}/d\eta \sim 50 100$ can be reached!
 - > central S+S @ SPS, mid-central Cu-Cu @ RHIC
- naïvely, energy density ε > 5 10 GeV/fm³
 - $\circ \tau_0 = 1 \text{ fm}, V = 5 \text{ fm}^3$
- even protons get obese these days
 - p@LHC ~ small (but very dense) nucleus@SPS

	SPS	RHIC	LHC
# of partons in proton $3 + \int g(x > 2GeV)$	4	10	30

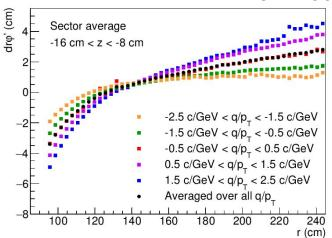
- 'QGP' physics with protons
 - at least: onset of hadronic FS interactions
 - ⇒ maybe: collective <u>hadronic/partonic</u> dynamics
 - ⇒ why not: the QGP, mini serving

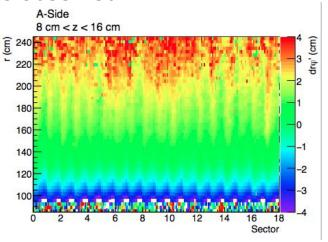
test run with open GG

Ernst Hellbär, Marian Ivanov

analysis of the special run with open GG taken in pp collisions at 200 kHz

- IBF = 13% (compare to ~0.01% with closed GG, ~1% with four GEMs)
- ε = 900 (compare to ~1 with closed GG, 20 with four GEMs)
- ⇒ space charge comparable to Pb-Pb in Run 3 azimuthal distortions observed







observed distortions agree with simulations with $\varepsilon \approx 15$

project equipment













The fastest TPC of the world, D. Miskowiec, Bormio Jan-2019

LHC long-term schedule



Shutdown/Technical stop
Protons physics
Commissioning
Ions

fastest TPC?

experiment	max event rate	act. event rate	multiplicity	max track rate
STAR		100 Hz	500	50 kHz
ALICE now	3 kHz	500 Hz	1000	500 kHz
DELPHI	<45 kHz	a few Hz	a few	<~100 kHz
T2K		20 Hz	a few	~100 Hz
ALICE in Run 3	50 kHz	50 kHz	1000	50 MHz

parameters of Time Projection Chambers, from presentation of A. Delbart, 12-Apr-2017

Upgrade with MPGD readout (2015-2018)

Parameter/Experiment		Table 3. Characte	eristics and perfor	mance of some TPC	S.	(2015-2018)	
	PEP4	TRIUMF	TOPAZ	AlEPH	DELPHI	STAR	ALICE ^a
Operation	1982/1984	1982/1983	1987	1989	1989	2000	2009
Inner/Outer radius (m)	0.2/1.0	~ 0.15/0.50	0.38/1.1	0.35/1.8	0.35/1.4	0.5/2.0	0.85/2.5
Max. driftlength $(L/2)$ (m)	1	0.34	1.1	2.2	1.34	2.1	2.5
Magnetic field (T)	0.4/1.325	0.9	1	1.5	1.23	0.25/0.5	0.5
Gas:	Ar/CH ₄	Ar/CH ₄	Ar/CH ₄	Ar/CH ₄	Ar/CH ₄	Ar/CH ₄	Ne /CO ₂ / N ₂
Mixture	80/20	80/20	90/10	91/9	80/20	90/10	90/ 10/ 5
Pressure (atm)	8.5	1	3.5	1	1	1	1
Drift field (kV cm ⁻¹ atm ⁻¹)	0.088	0.25	0.1	0.11	0.15	0.14	0.4
Electron drift velocity (cm µs ⁻¹)	5	7	5.3	5	6.69	5.45	2.7
ωτ (see section 2.2.1.3)	0.2/0.7	2	1.5	7	5	1.15/2.3	<1
Pads: Size $w \times L \text{ (mm} \times \text{mm)}$	7.5×7.5	$(5.3-6.4) \times 19$	$(9-11) \times 12$	6.2×30	~7 × 7	2.85×11.5	4×7.5
PART COUNTY STATE AND ADDRESS OF THE PARTY O		TO THE WORLD COMPANIES.	THE STATE OF THE S			6.2×19.5	$6 \times 10/15$
Max. no. 3D points	15-straight	12	10—linear	9 + 12-circular	16-circular	13 + 32-straight	63 + 64 + 32
dE/dx: Max. no. samples/track	183	12	175	148 + 196	192	13 + 32	63 + 64 + 32
Sample size (mm atm); w or p Gas amplification	4 x 8.5; wires 1000	6.35; wires 50 000	4×3.5 ; wires	4; wires 3000-5000	4; wires 5000	11.5 + 19.5; pads 3000/1100	7.5 + 10 + 15; pads 20 000
Gap a-p; a-c; c-gateb	4; 4; 8	6	4; 4; 8	4; 4; 6	4; 4; 6	2; 2; 6/4; 4; 6	2; 2; 3/3; 3; 3
Pitch a-a; cathode; gate	4; 1; 1		4; 1; 1	4; 1; 2	4; 1; 1	4; 1; 1/4; 1; 1	2.5; 2.5; 1.5
Pulse sampling (MHz/no. samples)	10/455, CCD	only 1 digitiz., ADC	10/455, CCD	11/512, FADC	14/300, FADC	9.6/400	5-10/500-1000, ADC
Gating	≥1984 o.on tr.	≥1983 o.on tr.	o. on tr.	synchr. cl.wo.tr	static	o.on tr.	o.on tr.
Pads, total number	15 000	7800	8200	41 000	20 000	137 000	560 000
Performance							
$\Delta x_{\rm T}$ (μ m)-best/typ.	130-200	200/	185/230	170/200-450	180/190-280	300-600	spec:800-1100
$\Delta x_L (\mu m)$ -best/typ.	160-260	3000	335/900	500-1700	900	500-1200	spec:1100-1250
Two-track separation (mm), T/L	20		25	15	15	8 - 13/30	•
$\partial p/p^2$ (GeV/c) ⁻¹ : TPC alone; high p	0.0065		0.015	0.0012	0.005	0.006	spec:0.005
dE/dx (%) Single tracks/ in jets	2.7/4.0		4.4/	4.4/	5.7/7.4	7.4/7.6	spec:4.9/6.8
Comments		a in single PCs strong $E \times B$ effect	chevron pads	circular pad rows	circular pad rows	No field wires >3000 tracks	No field wires ≤20 000 tracks

Table 3 Characteristics and performance of some TDCs

H. J. Hike, "Time Projection Chambers", Repot On Progress In Physics (2010) p73-109

TPC Review and associated electronics, Workshop on "A TPC for MeV Astrophysics" Polytechnique, april 12th-14th, 2017, (alain.delbart@cea.fr)| PAGE 13/36

^a Expected performance.

 $^{^{}b}$ a = anode, p = pads, c = cathode grid.

c o. on tr.: gate opens on trigger; cl.wo.tr.: opens before collision and closes without trigger; static: closed for ions only (see text).



parameters of Time Projection Chambers, from presentation of A. Delbart, 12-Apr-2017



semanon or 7	Tabl			i.		MPGD readout		
Parameter/Experiment cont.	NA35	EOS/HISS	NA49 VTX	NA49 MAIN	CERES/NA45	HARP	T2K ^a	
Operation	1990	1992	1995	1995	1999	2001	2009/10	
Inner/Outer radius or L/W (m)	2.4/1.25 (L/W)	1.5/0.96 (L/W)	2.5/1.5 (L/W); 2×	4/4 (L/W); 2×	0.6/1.3; $L=2$	0.1/0.41	2.2/0.7 (H/L); 3>	
Max. driftlength $(L/2)$ (m)	1.12 vert.	0.75 (H)	0.67 vert.	1.1 vert.	0.7 rad.	1.6	0.9 W	
Magnetic field (T)	0	1.3	1.5	0	$B_z < 0.7$; $B_r < 0.3$	0.7	0.2	
Gas:	Ar/CH ₄	Ar/CH ₄	Ne/CO ₂	Ar/CH ₄ /CO ₂	Ne/CO ₂	Ar/CH ₄	Ar/CF4/i-C4H10	
Mixture	91/9	90/ 10	90/10	90/ 5/5	80/20	91/9	95/3/2	
Pressure (atm)	1	1	1	1	1	1	1	
Drift field (kV cm ⁻¹ atm ⁻¹)	0.12	0.12	0.19	0.175	0.2-0.6	0.111	0.2	
Electron drift velocity (cm μ s ⁻¹)	5	5.5	1.3	2.3	0.7-2.4	5.2	7	
ωτ (see section 2.2.1.3)	0	0.5	1	0		3.3	0.7	
Pads: size $(w \times L, mm \times mm)$	5.5×40	8 × 12	3.5 x (16, 28)	$(3.6, 5.5) \times 40$	10 chevron	6.5 × 15	6.9×9.7	
Max. no. 3D points	60 + 30	128	<150	90		20	72 × 3	
dE/dx: Max. no. samples/track	60	128	<150	90		20	72 × 3	
Sample size (mm atm); w or p	40; pads	12	16, 28	40		15	9.7	
Gas amplification		3000	20 000	5000	8000	20 000	~1000	
Gap a-p; a-c; c-gateb		4; 4; 6	3,2;	2,3; 3;6	3;3;6	5;5;6	0.128	
Pitch a-a; cathode; gate	4; 1; 2	4; 1; 2	4; 1; 1	4; 1;1	6; 2; 2	4; 2; 2 stagg.		
Pulse sampling (MHz/no. samples)	12.5 /	10/256, SCA	/512	/512	1.4004	10/>300, FADC	/512 SCA	
Gatinge		o, on tr.	o. on tr.	o. on tr.	o. on tr.	o.on tr.	none	
Pads, total number	11 000	15 000	74 000	108 000	78 000	4000	125 000	
Performance								
$\Delta x_{\rm T}$ (μ m)-best/typ.	300-800	300	150	150	230/340	600-2400	600 (1m drift)	
$\Delta x_{\rm L}$ (μ m)-best/typ.	250-450				dr = 400/640	3.5		
Two-track separation (mm)	18	25		10	111			
$\partial p/p^2$ (GeV/c) $^{-1}$: TPC alone; high p		1			1	0.2/0.45-0.50	spec: <10;	
dE/dx (%): single tracks/in jets	16	14	<4: VTX + Main			16	spec: ~10 /	
Comments	B = 0 only pad r.o.	only pad r.o.	Kr" calibration only pad r.o.	up to 1200 tr. only pad r.o.	Radial TPC No field wires	el. crosstalk	Micromegas r.o.	

a Expected performance.

H. J. Hike, "Time Projection Chambers", Repot On Progress In Physics (2010) p73-109

TPC Review and associated electronics, Workshop on "A TPC for MeV Astrophysics" Polytechnique, april 12th-14th, 2017, (alain.delbart@cea.fr)| PAGE 14/36

b = a anode, p = pads, c = cathode grid.

o. on tr.: gate opens on trigger; cl.wo.tr.: opens before collision and closes without trigger; static: closed for ions only (see text).